

General Equipment Info

Year

Make

John Deere

Model

290G

Hours

8,683

Serial Number

1FF290GXLED706293

Machine Options

Cab, Heat, Digging Bucket, Cleanup Bucket, Aux. Hydraulics

Address

City

Chilliwack

Province/State

вс

Inspector Name

Flori

Date of Inspection

12-20-2023

Hour Meter - Idle Hours

Serial Number Plate



Hour Meter - SMU Hours



Dimensions

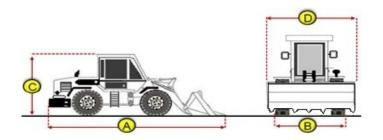
Measurement Guide

A. Length (ft and inches)

35

B. Width (ft and inches)





11'1 1/2"

C. Height (ft and inches)

11'

D. Shipping Width (ft and inches)

11' 1 1/2"

Operational Weight (lbs)

Exterior Condition

Coupler Style

Wedge Lock

Coupler Brand

Coupler Width (Between bucket ears)

20 1/2"

Stick Width (Between bucket ears)

Pin Size

Center to Center of Bucket Pins

Excavator Boom Length

Loader Bucket Pin Height

Width Between Bucket Ears

Top Pin Size

Bottom Pin Size

Center to Center of Coupler Pins

Exterior Walkaround Photos

















Coupler Photos









Hard Bar Photos

Close-up Exterior Photos


















Chassis Photos







Undercarriage Condition

Undercarriage Type

Tracks

Tire Size

Tire Brand

Front Left Tire - Ratio Remaining

Rear Left Tire - Ratio Remaining

Front Right Tire - Ratio Remaining

Rear Right Tire - Ratio Remaining

Wheel and Tire Condition

Left Track - Ratio Remaining

70%

Right Track - Ratio Remaining 70%

Track Condition

Good condition, wear consistent with hours

Pad Width Instructions

Take photo of tape measure on pad/grousers

Front Left Tire - Photos

Rear Left Tire - Photos

Front Right Tire - Photos

Rear Right Tire - Photos

Left Track - Photos













Right Track - Photos







Pad Width Photo





Interior Condition

Interior Condition





















Engine Condition

Engine Info

Gather general engine information if available (i.e., Make, Model, Cylinders, type, Horsepower).

Emissions Tier

Engine Serial Number

Unusual Noises (Upon Start-up, Idle, Shutdown)

No

Engine Exhaust Color

Clear

Engine Type (Make, Model, Cylinders, HP)

Blow-by (Visual Observation Check)

No

Engine Smoke (Upon Start-up, Idle, Shutdown)

No

Engine Compartment Photos















Active Engine Codes
A/C Compressor
Engine Data Plate











EPA Label

Hydraulic System

Hydraulic Pumps / Motors Condition
Dried seepages observed
Hydraulic Lines/Fittings Condition
Hydraulic Lines & Fittings are clean and in good condition

Hydraulic Cylinders Condition

Hydraulic cylinders are clean and in good condition

Hydraulic Cylinder Photos









Hydraulic System Photos


















Hydraulic Leaks Photos









Phone: 855 483 2500



Drivetrain

Hydrostatic Transmission?

2 Speed?

Drive

Transmission Condition

Axle Condition

Parking Brake Function

Drivetrain Photos

Function Check

Hydraulic Operation

5

Service Brakes Operation

Electronics Operation

5

Forward / Reverse

5

Attachment Operation

5

Park Brake Operation

Attachments

Attachment Type

Clean out bucket Digging bucket Thumb

Attachment Make

CWS

Attachment Size / Specs

Attachment Serial Number

Attachment Photos





Attachment Serial Number Photo

Attachment Width Photo

