

General Equipment Info

Year

Make

John Deere

Model

50G

Hours

0

Serial Number

1FF050GXCKH290300

Machine Options

Heat, Cab, A/C, Digging Bucket, Cleanup Bucket, SU Blade

Address

City

Chilliwack

Province/State

вС

Inspector Name

Flori

Date of Inspection

12-20-2023

Hour Meter - Idle Hours

Serial Number Plate



Hour Meter - SMU Hours



Dimensions

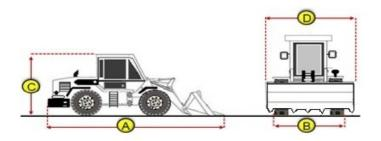
Measurement Guide

A. Length (ft and inches)

20'

B. Width (ft and inches)





6'7"

C. Height (ft and inches)

9'

D. Shipping Width (ft and inches)

6'7"

Operational Weight (lbs)

Exterior Condition

Coupler Style

Wedge Lock

Coupler Brand

Coupler Width (Between bucket ears)

9"

Stick Width (Between bucket ears)

Pin Size

Center to Center of Bucket Pins

Excavator Boom Length

Loader Bucket Pin Height

Width Between Bucket Ears

Top Pin Size

Bottom Pin Size

Center to Center of Coupler Pins

Exterior Walkaround Photos

















Coupler Photos









Hard Bar Photos

Close-up Exterior Photos





























Chassis Photos









Undercarriage Condition

Undercarriage Type

Tracks

Tire Size

Tire Brand

Front Left Tire - Ratio Remaining

Rear Left Tire - Ratio Remaining

Front Right Tire - Ratio Remaining

Rear Right Tire - Ratio Remaining

Wheel and Tire Condition

Left Track - Ratio Remaining 30%

Right Track - Ratio Remaining 30%

Track Condition

Heavy wear, bent pads, gouges or rips

Pad Width Instructions

Take photo of tape measure on pad/grousers

Front Left Tire - Photos

Rear Left Tire - Photos

Front Right Tire - Photos

Rear Right Tire - Photos

Left Track - Photos













Right Track - Photos











Pad Width Photo





Interior Condition

Interior Condition

























Engine Condition

Engine Info

Gather general engine information if available (i.e., Make, Model, Cylinders, type, Horsepower).

Emissions Tier

Engine Serial Number

Unusual Noises (Upon Start-up, Idle, Shutdown)


Engine Exhaust Color

Engine Type (Make, Model, Cylinders, HP)

Blow-by (Visual Observation Check)

Engine Smoke (Upon Start-up, Idle, Shutdown)

Engine Compartment Photos







Active Engine Codes
A/C Compressor
Engine Data Plate
EPA Label

Hydraulic System

Hydraulic Pumps / Motors ConditionUnable to test

Hydraulic Lines/Fittings Condition
Unable to test

Hydraulic Cylinders Condition

Hydraulic cylinders are clean and in good condition

Hydraulic Cylinder Photos











Hydraulic System Photos



Hydraulic Leaks Photos

Drivetrain

Hydrostatic Transmission?

2 Speed?

Drive

Transmission Condition

Axle Condition

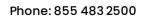
Parking Brake Function

Drivetrain Photos

Function Check

Hydraulic Operation

Forward / Reverse





N/A

Service Brakes Operation

N/A

Electronics Operation

N/A

N/A

Attachment Operation

N/A

Park Brake Operation

N/A

Attachments

Attachment Type

Clean out bucket

Attachment Make

Attachment Size / Specs

413/4"

Attachment Serial Number

Attachment Photos









Attachment Serial Number Photo
Attachment Width Photo





