

General Equipment Info

Year

Make

Volvo

Model

A250 4x4

Hours

779

Serial Number

5350V68157

Machine Options

Cab, Heat, 4WD

Address

City

Surrey

Province/State

вС

Inspector Name

Flori

Date of Inspection

01-16-2024

Hour Meter - Idle Hours

Serial Number Plate



Hour Meter - SMU Hours



Dimensions

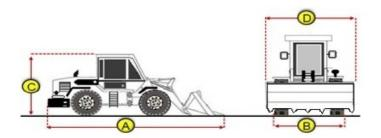
Measurement Guide

A. Length (ft and inches)

33'

B. Width (ft and inches)





11'

C. Height (ft and inches)

12'3

D. Shipping Width (ft and inches)

-11

Operational Weight (lbs)

Exterior Condition

Coupler Style

Coupler Brand

Coupler Width (Between bucket ears)

Stick Width (Between bucket ears)

Pin Size

Center to Center of Bucket Pins

Excavator Boom Length

Loader Bucket Pin Height

Width Between Bucket Ears

Top Pin Size

Bottom Pin Size

Center to Center of Coupler Pins

Exterior Walkaround Photos















Coupler Photos



Hard Bar Photos

Close-up Exterior Photos











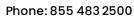








Chassis Photos























Undercarriage Condition

Undercarriage TypeWheels

Front Left Tire - Photos



Tire Size

23.5R25

Tire Brand

Aeolus

Front Left Tire - Ratio Remaining

30%

Rear Left Tire - Ratio Remaining

50%

Front Right Tire - Ratio Remaining

30%

Rear Right Tire - Ratio Remaining

50%

Wheel and Tire Condition

Good condition but low tread

Left Track - Ratio Remaining

Right Track - Ratio Remaining

Track Condition

Pad Width Instructions

Take photo of tape measure on pad/grousers





Rear Left Tire - Photos





Front Right Tire - Photos





Rear Right Tire - Photos





Left Track - Photos

Right Track - Photos

Pad Width Photo

Interior Condition





Engine Condition

Engine Info

Gather general engine information if available (i.e., Make, Model, Cylinders, type, Horsepower).

Emissions Tier

Engine Serial Number

TD73KCE

Unusual Noises (Upon Start-up, Idle, Shutdown)

No

Engine Exhaust Color

Clea

Engine Type (Make, Model, Cylinders, HP)

Volvo 6.7 litre

Blow-by (Visual Observation Check)

No

Engine Smoke (Upon Start-up, Idle, Shutdown)

Yes

Engine Compartment Photos











Active Engine Codes
A/C Compressor
Engine Data Plate



EPA Label



Hydraulic System

Hydraulic Pumps / Motors ConditionUnable to test

Hydraulic Lines/Fittings Condition
Unable to test

Hydraulic Cylinders Condition

Light scoring on rod

Hydraulic Cylinder Photos





Hydraulic System Photos





Hydraulic Leaks Photos

Drivetrain

Hydrostatic Transmission?

NA

2 Speed?

NA

Drive

4WD

Transmission Condition

Unable to test

Axle Condition

Unable to test

Parking Brake Function

Unable to test

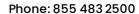
Drivetrain Photos

















Function Check

Hydraulic Operation

1

Service Brakes Operation

1

Electronics Operation

5

Forward / Reverse

1

Attachment Operation

1

Park Brake Operation

5

Attachments

Attachment Type

Attachment Make

Attachment Size / Specs

Attachment Serial Number

Attachment Photos

Attachment Serial Number Photo

Attachment Width Photo